Model - GBT15S-50

Description

The GBT15S springloaded back-pressure regulator controls the supply pressure on the inletside. When the supply pressure rises above the setpressure, the fluid starts flowing to the outletside.

Specifications

Inlet pressure 50 bar

Adjustable 0-50 bar - 4 pressure ranges

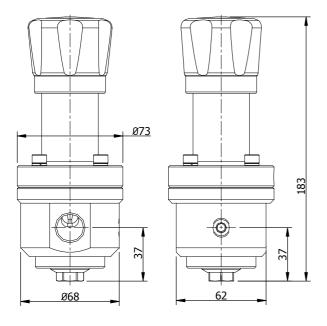
Connections 1/2" NPT or BSPP

Seatdiameter 7 mm

Cv / Kv Cv 1.0 / Kv 0.85

Fluids

This back-pressure regulator is suitable for gases and liquids.





Materials

The regulator is made out of barstock stainless steel material.

Body ss 316L Springhousing ss 316L Valve ss 316L

Seat NBR, FKM or EPDM

Setspring ss 302

O-rings / diaphragm NBR, FKM or EPDM

Other materials available on request.

All metal parts are marked with a traceable batch number. Material certificates are available on request.

Technical details

- all parts cleaned and degreased
- leak-tight seat design
- all regulators tested before delivery

Standards

EN 12516 - design
EN 12266-1 - testing

PED 2014/68/EU - SEP (article 4, paragraph 3)

ATEX 94/9/EC - ⟨EX⟩ II 2G

Model - GBT15S-50

Options

Many options are available. The most requested options are mentioned below.

Materials

Regulators can be produced in higher graded materials than stainless steel 316L.

Seals

Regulators can be equipped with FFKM + PTFE seals. Other compounds for higher or lower temperatures are available.

NACE - MR 0175

All wetted parts of the regulators can be supplied according to NACE MR 0175, including a NACE report.

Spare parts

Spare parts kits are available for the regulator. Mention the serial number in case you need spare parts for existing regulators.

Dependency

A character of the regulator is "dependency". The set-pressure will change, when you have a changing outletpressure.

Dependency ratios are listed below.

•	range 0-3 bar	-	1:30
•	range 0-8 bar	-	1:30
•	range 0-20 bar	-	1:30
•	range 0-50 bar	-	1:10

Flow

The regulator has good flow performance over the complete range. Ask for advice if this regulator is the best choice for your application.

Adjusting the regulator

The regulator comes standard with a knob. The threadpiece below the knob is designed for frequent adjustment.



Regulators that have a fixed setpoint, can be equipped with a locking cap.



Model - GBT15S-50

Internals

The internals of the regulator are important for the performance. The different internals are mentioned below.

Diaphragm or piston sensing

Diaphragm sensed for pressure ranges 0-3 bar / 0-8 bar / 0-20 bar

Piston sensed for pressure range 0-50 bar

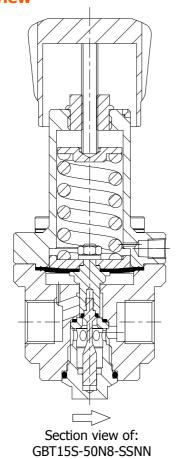
Rubber seated

A rubber seat is less sensitive to dirt.

Setspring

The setspring is produced according to our high quality specifications. The low spring rate ensures good performance at high flow.

Section view

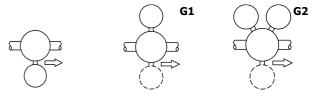


Gaugeports

The regulator has standard one 1/4" NPT gaugeport to measure the controlled setpressure.

Additional 1/4" NPT gaugeports are available, see option G1 and G2 below.

On request other gaugeport options available.



Standard Inlet gaugeport

Additional Inlet gaugeport

Additional Inlet and Outlet gaugeport

Gauges

Regulators can be supplied with gauges.

Below ranges are available: 0-4 bar / 0-10 bar / 0-25 bar / 0-60 bar

- case diameter 63 mm
- internals ss 316
- bottom connection 1/4" NPT

Mounting

The regulator can be mounted in every position (horizontal / vertical).



The bottom of the regulator has two mounting holes M5 with 8 mm thread and a C-C distance of 35 mm.

For regulators installed outdoors, make sure that rain cannot enter the springhousing or mount it drainable.

Model - GBT15S-50

Connections

The regulator has threaded connections, designed for compression fittings.

Line connections

NPT threads according to ANSI B1.20.1

BSPP threads according to ISO 228-1 BSPP ports according to ISO 1179-1

Springhousing connection

The springhousing has a 1/8" NPT connection.

This connection functions as breathing hole or could be used to pipe away hazardous fluids. Do not plug the connection.

Design pressures

The design pressure applies for inlet and outletside.

Temperature

The general temperature range of the regulator is -50 / 200 °C, but is often limited due to the used sealing materials.

NBR	seat / seals	- 35 / 130 °C
FKM	seat / seals	- 20 / 200 °C
EPDM	seat / seals	- 50 / 120 °C

Typenumber explanation

Example: GBT15S - 50N8 - SSNN

model	design pressure	connections	adjustable	material	seat	seals	options
GBT15S	50 : 50 bar	N : 1/2" NPT	3 : 0-3 bar	SS SS 316L	N NBR	N NBR	G1 one extra
		B : 1/2" BSPP	8 : 0-8 bar		nitrile	nitrile	gaugeport
			20 : 0-20 bar		V FKM	V FKM	G2 two extra
			50 : 0-50 bar		viton	viton	gaugeports
					E EPDM	E EPDM	L locking cap
							xx codes for
							special option

All regulators are marked with a typenumber, a drawingnumber and a unique serialnumber. Dutch Regulators stores the exact configuration of the regulator in the serialnumber.

